



DATASHEET

EYES



1. Datasheet

1.1. Hardware Version

Components	Version
Eyes (camera)	v2.0
Eye Box	v1.4
Eyes Lighting Kit	v1.0

1.2. Eyes

Eyes

Camera Characteristics			Unit	
Interface		USB-C 3.x		
Image Sensor Technology		Rolling Shutter. Size 1.4 x 1.4	[µm px]	
RGB Camera Field of View (FO	/)	69.4 x 42.5 x 77 (+/- 3)	[°]	
RGB Camera Resolution	Standard	1280x720	[px]	
ROB Califera Resolution	Close-up	1920x1080	[px]	
Depth Technology		Active IR Stereo	·	
Depth FOV		65±2 x 40±1 x 72±2	[°]	
Depth Output Resolution		1280 x 720	[px]	
Washing Distance		400-1000	[mm]	
Working Distance		15.75 - 39.37	[inch]	
Operating Temperature		0 – 35	[°C]	
Operating Temperature		32 – 95	[°F]	
IP Rating		IP 54		
Weigh		0.260	[kg]	
Weight		0.57	[lb]	
Calculated operation life		30 000	[h]	

Eyes Features		Unit
Type of vision system	2.5 D	
Minimum workpiece	10x10 or 15 diameter	[mm]
size	0.39x0.39 or 0.59 diameter	[inch]



Eyes Features					Unit	
Applications Supported	Detection, Sort	Detection, Sorting, Inspection, Landmark*				
Mounting options supported	Robot and Exte	rnal				
	12 configuration	ns (4 x 3)				
Reconfigurability	Around robot's	flange	Tilt orienta	itions		
when Robot mounted	0 - 90 - 180 - 27	70	0 - 45 - 90	1	[degrees]	
	Processing time	e	Typical: 0.	5 s	·	
Detection	< 2				[mm]	
Repeatability	< 0.078				[inch]	
Detection Accuracy	External Mount	Mount Robot Mount				
(typical) measured at	2		2	2		
500 mm	0.078		0.078	0.078		
NACCOLOR DE LA CASA DEL CASA DE LA CASA DE L	Standard		Close-up	Close-up		
Minimum Inspection Defect Size	5		3		[mm]	
	0.197		0.118		[inch]	
	Waypoint distance from Landmark	Minimum error	Typical error	Maximum error		
	200	0.2635	0.6596	0.9500	[mm]	
Landmark accuracy**	7.874	0.0104	0.0260	0.0374	[inch]	
	500	0.6586	1.6490	2.3750	[mm]	
	19.68	0.0259	0.0649	0.0935	[inch]	
	1000	1.3173	3.2981	4.7500	[mm]	
	39.37	0.0519	0.1298	0.1870	[inch]	

^{*} Eyes lighting kit is not supported in Landmark applications.

^{**} Depending on the distance from the waypoint (picking point) to Landmark. Obtained using dual capture approach with the camera being 300 mm (11.81 in) above the Landmark.

Application and set-up recommendations	
Lighting conditions	No drastic, instant changes
Reflections and focused light spots	Keep minimal
Characteristics of objects	Different from background
Camera with respect to workspace table	Looking straight to it



Eyes Lighting Kit

Eyes Lighting Kit Features		Unit	
Input voltage	24	[V]	
Maximum current	1	[A]	
Connection	3-pin M8 connector		
Operating temperature	0–50 32–122	[°C] [°F]	
IP rating	IP54		
Weight	0.131 0.288	[kg] [lb]	
Calculated operation life	30 000	[h]	

Eye Box

Eye Box	
Weight	1.01 kg
weight	2.23 lb
Required power supply	24V (6.25A)
Calculated operation life	30 000 h

Power Supply (6.25A/150W)	Min	Typical	Max	Units
Input voltage (AC)	100	-	240	[V]
Input current	-	-	2.1	[A]
Output voltage	-	24	-	[V]
Output current	-	6.25		[A]

Power input (24V connector)	Min	Typical	Max	Units
Supply voltage	-	24	25	[V]
Supply current	-	6.25	-	[A]

Power output (Device connector)	Min	Typical	Max	Units
Output voltage	-	24	25	[V]
Output current (EB HW v1.2)	-	4.5	4.5 ***	[A]

^{***} Peak currents

Eye Box I/O interface:

Power Reference (24V, GND)	Min	Typical	Max	Units
Reference output voltage	-	24	25	[V]



Power Reference (24V, GND)	Min	Typical	Max	Units
Reference output current	-	-	100	[mA]

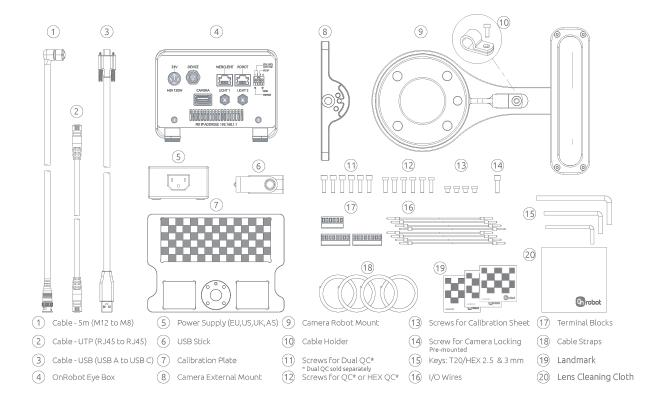
Digital Output (DO1-DO8)	Min	Typical	Max	Units
Output current - altogether	-	-	100	[mA]
Output resistance (active state)	-	24	-	[Ω]

Digital Input (DI1-DI8) as PNP	Min	Typical	Max	Units
Voltage level - TRUE	18	24	30	[V]
Voltage level - FALSE	-0.5	0	2.5	[V]
Input current	-	-	6	[mA]
Input resistance	-	5	-	[kΩ]

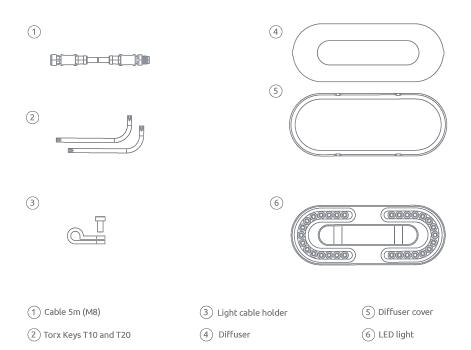
Digital Input (DI1-DI8) as NPN	Min	Typical	Max	Units
Voltage level - TRUE	-0.5	0	5	[V]
Voltage level - FALSE	18	24	30	[V]
Input current	-	-	6	[mA]
Input resistance	-	5	-	[kΩ]



1.3. Eyes box content

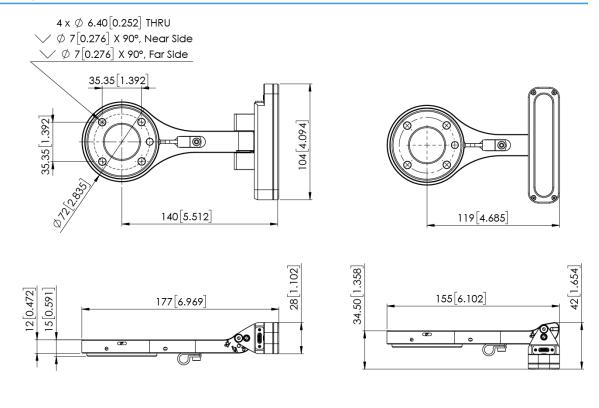


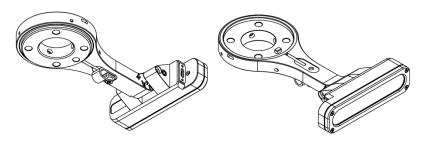
Eyes Lighting Kit box content





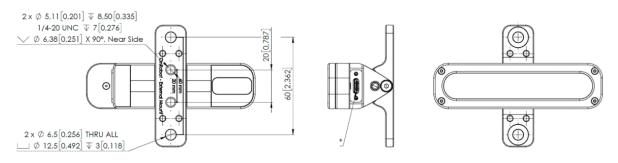
1.4. Eyes - Robot Mount





All dimensions are in mm and [inches].

1.5. Eyes - External Mount

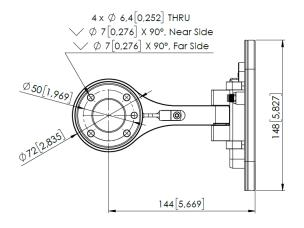


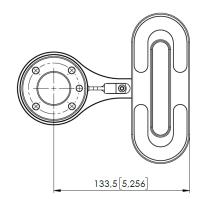
All dimensions are in mm and [inches].

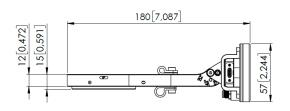


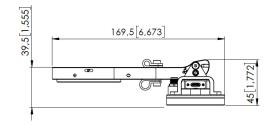
1.6. Eyes Lighting Kit Mount

Eyes with Light

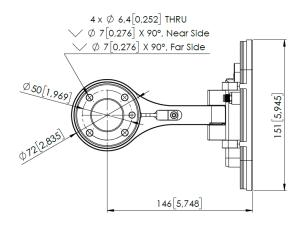


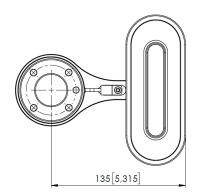


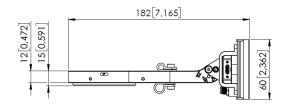


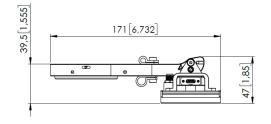


Eyes with Light and Diffuser





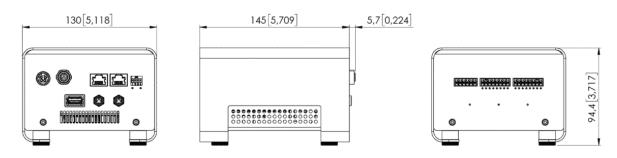




All dimensions are in mm and [inches].



1.7. Eye Box



All dimensions are in mm and [inches].